

7CP Plunger Pump Model **7CP6170**

FEATURES

Superior Design

- Triplex plunger design gives smoother liquid flow.
- V-Packings are completely lubricated and cooled by the liquid being pumped.
- Inlet and discharge valve assemblies interchange for easier maintenance.
- Lubricated Lo-Pressure Seals provide double protection against external leakage.
- Oil bath crankcase assures optimum lubrication.
- Convenient dipstick for oil level check.

Quality Materials

- Precision design 304 stainless steel valves and seats are hardened and polished for ultimate seating and extended valve life.
- Forged Brass manifold for strength and corrosion resistance.
- Special concentric, high density, polished, graphite impregnated, solid ceramic plungers are abrasion resistant and result in extended seal life.
- Specially formulated, CAT PUMP exclusive, V-Packings offer unmatched performance and seal life.
- Die cast aluminum crankcase provides high strength, minimum weight and precision tolerance control.
- Chrome-moly crankshaft gives unmatched strength and surface hardness.
- Oversized crankshaft bearings with greater loading capacity mean longer bearing life.

Easy Maintenance

- Convenient "press-in" style seal case for ease in servicing.
- Wet-end is easily serviced without entering crankcase, requiring less time and effort.
- Valve assemblies are accessible without disturbing piping, for quick service.
- Preset packings mean no packing gland adjustment is necessary, reducing maintenance costs.

A WARNING

All systems require both a primary pressure regulating device (i.e., regulator, unloader) and a secondary pressure safety relief device (i.e., pop-off valve, safety valve). Failure to install such relief devices could result in personal injury or damage to the pump or to system components. CAT PUMPS does not assume any liability or responsibility for the operation of a customer's high pressure system.

SPECIFICATIONS

Metric Measure

Flow	11 GPM	(41.6 L/M)
Pressure Range	100 to 2000 PSI	(7 to 140 BAR)
Inlet Pressure Range	Flooded to 70 PSI	(Flooded to 7 BAR)
RPM	1450 RPM	(1450 RPM)
Bore	0.866"	(22 mm)
Stroke		(26 mm)
Crankcase Capacity .	38 oz.	(1.15 L)
Maximum Liquid Tem	perature140°F	(60°C)
Above 130°F call CAT PU	MPS for inlet conditions and elastome	er recommendations.
Inlet Ports (2)	3/4" NPTF	(3/4" NPTF)
Discharge Ports (2)	1/2" NPTF	(1/2" NPTF)
Shaft Diameter (D-En	d)0.945"	(24 mm)
Weight	40 lbs.	(14 kg)
Dimensions	13.47 x 11.14 x 6.85"	(342 x 283 x 174 mm)

U.S. Measure

HORSEPOWER REQUIREMENTS

FLC	w	PRESSURE			MOTOR PULLEY SIZE	
		PSI 1500	PSI 1800	PSI 2000	Using 1725 RPM Motor & Std. 9.75" Pump Pulley	
U.S. GPM	L/M	BAR 105	BAR 125	BAR 140	RPM	Pulley O.D.
11.0	41.6	11.3	13.6	15.1	1450	8.2
10.0	38.0	10.3	12.4	13.7	1318	7.5

DETERMINING	Rated G.P.M.	=	"Desired" G.P.M.
THE PUMP R.P.M.	Rated R.P.M.		"Desired" R.P.M.
DETERMINING	GPM x PSI	=	Electric Brake
THE REQUIRED H.P.	1460		H. P. Required
DETERMINING	Motor Pulley O.D.	=	Pump Pulley O.D.
MOTOR PULLEY SIZE	Pump R.P.M.		Motor R.P.M.

See complete Drive Packages [Inclds: Pulleys, Belts, Hubs, Key] Tech Bulletin 003. Refer to pump **Service Manual** for repair procedure, additional technical information and **pump warranty**.

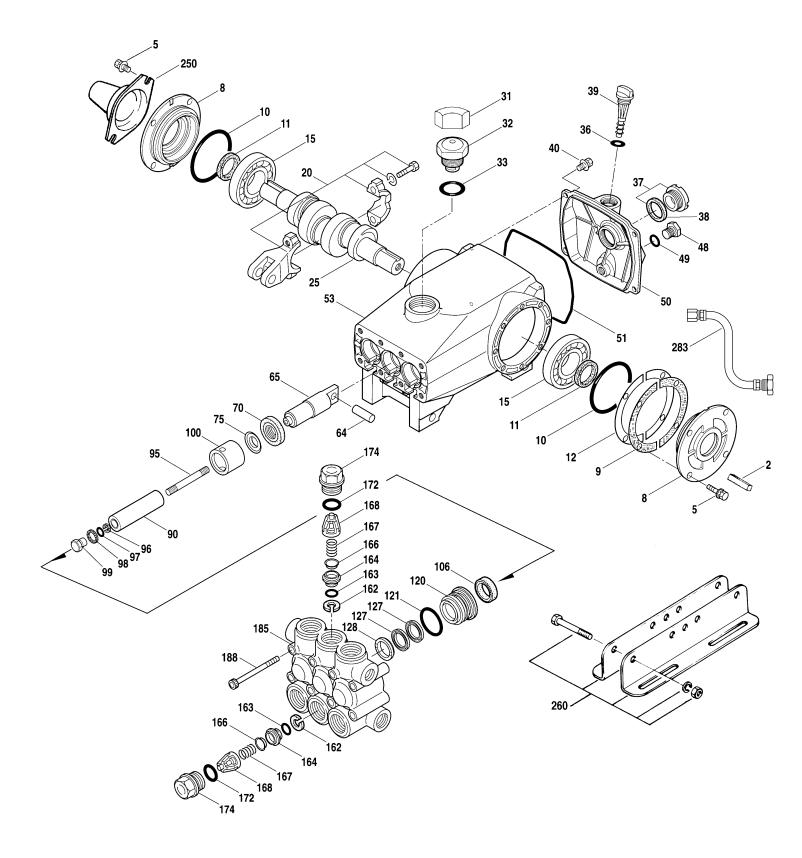
"Customer confidence is our greatest asset"

PARTS LIST

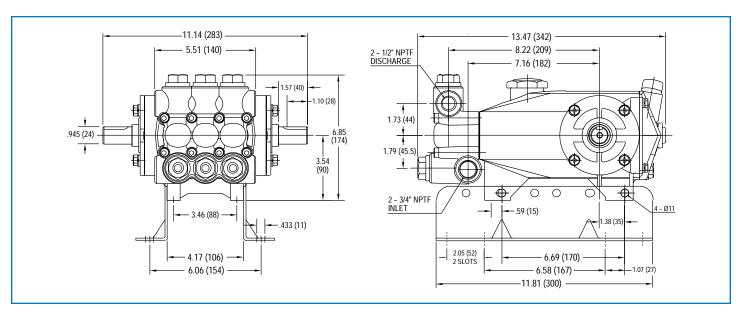
ITEM 2	P/N MATL 30067 STL	DESCRIPTION	QTY
2 5	48479 STZP	<i>Key (M8x7.5x25)</i> Screw, HHC Sems (M8x20)	1 8
8	48266 AL	Cover, Bearing	2
9	48469 FBR	Shim, Split (OUTER)	0-6
10	12393 NBR	O-Ring, Bearing Cover - 70D	2
11	55337 NBR	Seal, Oil Crankshaft - 70D	2
12	48568 S	Shim, Split (INNER)	0-4
15	63479 STL	Bearing, Roller	2
20	48727 TNM	Rod, Connecting Assy [2/03]	3
25	46963 FCM	Crankshaft, Dual-End	1
31	828710 —	Protector, Oil Cap	1
32	43211 ABS	Cap, Oil Filler	1
33	14177 NBR	O-Ring, Oil Filler Cap - 70D	1
36	11338 NBR	O-Ring, Dip-Stick - 70D	1
37	92241 —	Gauge, Oil, Bubble w/Gasket - 80D	1
38	44428 NBR	Gasket, Flat, Oil Gauge - 80D	1
39 40	27769 ABS	Stick, Dip Serow HHC Some (M6v16)	1
40 48	92519 STZP 25625 STCP	Screw, HHC Sems (M6x16)	4 1
48 49	23025 STCF 23170 NBR	Plug, Drain (1/4"x19BSP) O-Ring, Drain Plug - 70D	1
50	46959 AL	Cover, Rear	1
51	14030 NBR	O-Ring, Rear Cover - 70D	1
53	48577 AL	Crankcase	1
64	46969 CM	Pin, Crosshead	3
65	46968 BBNP	Rod, Plunger	3
70	48281 NBR	Seal, Oil Crankcase - 70D	3
75	43328 S	Slinger, Barrier	3
90	48559 CC	Plunger, Ceramic (M22x53)	3
95	85590 STZP	Stud, Plunger Retainer (M6x50)	3
96	43235 PTFE	Back-up-Ring, Plunger Retainer	3
97	17399 NBR	O-Ring, Plunger Retainer - 80D	3
~~	◆ 46204 EPDM	O-Ring, Plunger Retainer - 70D	3
98	45891 CU	Gasket	3
99	46504 S	Retainer, Plunger (M6)	3
100	46964 PVDF	Retainer, Seal	3 3
106	48276 NBR ◆ 48650 EPDM	Seal, LPS w/S-Spg	3 3
120	◆ 48050 EFDM 48279 BB	<i>Seal, LPS w/S-Spg</i> Case, Seal	3
120	13984 NBR	O-Ring, Seal Case - 70D	3
	◆ 48649 EPDM	O-Ring, Seal Case - 70D	3
127	48278 STG*	V-Packing	6
128	48280 BB	Adapter, Male	3
162	43248 PTFE	Back-up-Ring, Seat	6
163	43249 NBR	O-Ring, Seat - 80D	6
	♦ 46206 EPDM	O-Ring, Seat - 70D	6
164	44718 S	Seat	6
166	43721 S	Valve	6
167	43751 S	Spring	6
168	44564 PVDF	Retainer, Spring	6
172	17617 NBR	O-Ring, Valve Plug - 90D	6
474	◆ 46207 EPDM	O-Ring, Valve Plug - 70D	6
174 185	43850 BB 48274 FBB	Plug, Valve Head, Manifold	6 1
188	87872 STZP	Screw, HSH (M8x70)	8
250	120220 STCP	Protector, Shaft	1
260	30613 STZP	Assy, Angle, Rail (Inclds: 30635, 30903, 30921, 30912)	1
269	30206 F	Pulley (10") [See Drive Packages, Tech Bulletin 003]	1
274	33000 STL	Hub, "H", M24 (Keyway M8) [See Drive Packages, Tech Bulletin 003]	1
283	34334 —	Kit, Oil Drain	1
299	816764 FBB	Head, Complete	1
300	31933 NBR	Kit, Seal (Inclds: 97, 106, 121, 127)	1
	♦ 31936 EPDM*	Kit, Seal (Inclds: 97, 106, 121, 127)	1
310	34920 NBR	Kit, Valve (Inclds: 162, 163, 164, 166, 167, 168, 172)	2
	♦ 31253 EPDM	Kit, Valve (Inclds: 162, 163, 164, 166, 167, 168, 172)	2
—	6107 —	Oil, Bottle (21 oz.) ISO 68 Multi-Viscosity Hydraulic	1
		(<i>Fill to specified crankcase capacity prior to start-up</i>) <i>onal items.</i> ◆ Silicone oil/grease required. [] Date of latest production change. inaterial codes for individual items (STG generally may be used as alternate).	

Italics are optional items. ◆ Silicone oil/grease required. [] Date of latest production change. *Review material codes for individual items (STG generally may be used as alternate). See Tech Bulletins 002, 003, 024, 036, 043, 053, 064, 074, 077 and 083 for additional information. MATERIAL CODES (Not Part of Part Number): ABS=ABS Plastic AL=Aluminum BB=Brass BBNP=Brass/Nickel Plated CC=Ceramic CM-Chrome-moly CU=Copper EPDM=Ethylene Propylene Diene Monamer F=Cast Iron FBB=Forged Brass FBR=Fiber FCM=Forged Chrome-moly NBR=Medium Nitrile (Buna-N) PTFE=Pure Polytetrafluoroethylene PVDF=Polyvinylidene Fluoride S=304SS STG=Special Blend PTFE White STL=Steel STCP=Steel/Chrome Plated STZP=Steel/Zinc Plated TNM=Special High Strenth

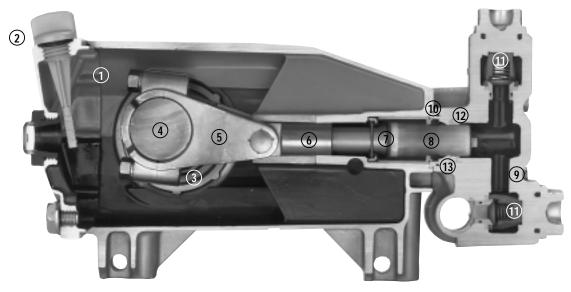
EXPLODED VIEW



Model 7CP6170 September 2004



Model 7CP6170



- Die cast aluminum crankcase provides high strength, lightweight and excellent tolerance control.
- 2 Dipstick offers optional top access in addition to real bubble oil gauge for easy oil level check.
- **3** Oversized crankshaft **bearings** provide extended bearing life and pump performance.
- 4 Chrome-moly **crankshaft** provides unmatched strength and surface hardness for long life.
- 5 Matched oversized high strength **connecting rods** are noted for superior strength and bearing quality.

- 6 The **plunger rods** are hardened, surface plated for wear resistance, with high load capacity.
- 7 The stainless steel **slinger** provides backup protection for the crankcase seal, keeping pumped liquids out of the crankcase.
- 8 Special concentric, high density, polished, graphite impregnated, solid ceramic plungers are abrasion resistant and result in extended seal life.
- 9 Manifolds are a high tensile strength forged brass for long term, continuous duty.
- **10** 100% wet **seal** design adds to service life by allowing pumped liquids to cool and lubricate on both sides.
- 11 Stainless steel valves, seats and springs provide corrosion-resistance, ultimate seating and extended life.
- 12 Specially formulated, CAT PUMP exclusive, V-Packings offer unmatched performance and seal life.
- 13 Press-in style seal case offers alignment and support for seals and "no tools" servicing.

Products described hereon are covered by one or more of the following U.S. patents 3558244, 3652188, 3809508, 3920356, 3930756 and 5035580



